PORT AUTHORITY.

Port Authority® Tall Long Sleeve Easy Care Shirt. TLS608



This comfortable wash-and-wear shirt is indispensable for the workday. Wrinkle resistance makes this shirt a cut above the competition so you and your staff can be, too.

- 4.5-ounce, 55/45 cotton/poly
- Button-down collar
- Dyed-to-match buttons
- Patch pocket
- Box back pleat
- Adjustable cuffs
- White, Athletic Gold, Texas Orange, Red, Burgundy, Coffee Bean, Light Blue, Navy, Classic Navy, Steel Grey, Purple and Black have a Light Stone contrast neckband.
- Light Stone and Royal have a Classic Navy contrast neckband.
- Dark Green has a Navy contrast neckband.



CARE INSTRUCTIONS

Machine wash warm with like colors. Only non chlorine bleach when needed. Tumble dry low. Warm iron if necessary.

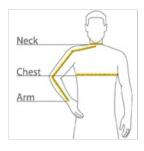


front



back

HOW TO MEASURE



CHEST

With arms down at sides, measure around the upper body, under arms and over the fullest part of

Place hand on hip. Start at the center of the back of the neck and measure across the shoulder, to the elbow, and then down to the wrist.

NECK

Measure around the base of the neck, inserting a finger or two between the tape and neck for

SIZE CHART

	LT	XLT	2XLT	3XLT	4XLT
Chest	41-43	44-46	47-49	50-53	54-57
Neck	17	17 1/2	18	18 1/2	19
Arm	36 1/2	38	39	40	41

COLOR INFORMATION



Athletic Gold PMS 137 C

Light Pink






Light Stone/

Black/Light

Stone PMS 2635C PMS NTR BLACK

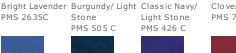


Stone





Light Stone









Red/Light StoneRoyal/Classic Steel Grey/

Coffee Bean/



Court Green

PMS 7724C

Dark Green/ Navy PMS 5467 C





Stone



Light Blue/ Light

Stone Strong Blue

Maui Blue

Mediterranean Navy/ Light

PMS 196C Classic Navy PMS 2200C Blue PMS 533 C PMS 187 C PMS 7687 C PMS 7540C PMS 2133C PMS 7540C

Teal Green PMS 7715C PMS 7583 C Blue Stone PMS 7401C PMS 7401C

PMS 7455C